

Datasheet Iron2011E CoaXPress

Iron2011E CoaXPress

3.1 Megapixel, Small, Rugged, Low Power with Large Feature Set

Innovative Approach

Iron2011E CoaXPress is an ultra-thin high speed, low-cost, low-power Global shutter CMOS camera with a Micro-BNC interface which supports 3.1 Megapixel high quality video at rates up to 290.0 fps.

Intelligent Design

With an extremely compact form factor, the **Iron2011E CoaXPress** fits into small spaces. The superior sensor performance provides high quality images with great dynamic range, low noise and excellent low-light vision capabilities.

Key Features:

- 3.1 Megapixel up to 290.0 fps
- Monochrome sensor variation
- Up to 4 W power at full rate
- Full image processing feature set
- CoaXPress v2.1 standard compliant
- Gen<i>Cam compliant
- 1 CoaXPress link
- C lens mounts available
- Commercial and Industrial grade options
- Full EMVA1288 report
- Full built-in self-test (BIT)
- Full built-in voltage testing
- Customization as per user requirements

Applications:

- Perimeter vision
- Low light surveillance
- Special Effects
- Virtual Reality
- 3D

TECHNICAL DATA

General	
Pixel Size	6.5 μm x 6.5 μm
Resolution	2048 (H) x 1512 (V)
Sensor Size	16.5 mm diagonal
Sensor	Gpixel GSENSE2011E
Sensor Type	CMOS
Output Interface	CoaXPress v2.1
Supported Interface rates	CXP-12, CXP-6 or CXP-3
Interface Connector	Micro-BNC
Number of Connectors	1
Output Resolution	8 or 10 bit
Maximum Frame Rate	 290 fps @8 bit resolution 230 fps @10 bit resolution
Tap Geometry	1X-1Y
Image Acquisition	Continuous / Triggered
Camera Control	Gen <i>Cam</i>
Electronic Shutter	Global
Monochrome / Color	Monochrome
Temporal Noise	<6.2 e- at 25 ℃
Full Well Charge	19000 e-
Dynamic Range	>70 dB at 595 nm
Signal-to-Noise Ratio (SNR max)	41.5 dB at 595 nm
Quantum Efficiency (QE)	>72% at 595 nm
Shortest Exposure	2.6 μs
IR Filter (optional)	-
Exposure control	Automatic/Manual
Gain control	Automatic/Manual
Color Control	 RGB offsets Auto / Manual White balance LUT
Image enhancement	 Defect pixel correction Gain (Analog / Digital) Auto / Manual black level Binning Auto Exposure / Gain Flat field / Fixed pattern noise correction
Additional on camera processing	 ROI Image flip Frame counter Operational Time Counter Binning
Power Input	PoCXP

Power Consumption	<4 W at 24 V DC
Configuration software	Gen <i>Cam Standard software</i>
Synchronization	Protocol/External I/O Trigger
Exposure Strobe output	Yes

General Purpose Inputs and Outputs	
I/O lines	 1 opto-isolated input 1 opto-isolated output 1 singled-ended TTL output 1 singled-ended TTL/LVTTL input
Usage	 Any System I/O input lines can be connected to any I/O output line Any I/O input line can generate any trigger event Any I/O input line can trigger a timer Any I/O input line can trigger a counter
Electrical specifications	 TTL lines: 5 V TTL compliant LVTTL lines: 3.3 V LVTTL compliant Isolated lines: opto-isolated lines with voltage range up to 30 V
Timers	 4 general purpose timers Configurable delay and duration 32-bit accumulator
Counters	 4 general purpose counters Configurable value and duration 32-bit counter

Mechanical	
Dimensions (including lens mount)	44 mm x 44 mm x 53 mm (1.7" x 1.7" x 2.1")
Weight (without lens)	136 g (4.8 oz)
Lens Mount	C
Sensor Alignment	Active
Ingress Protection	Optional IP67 (with protective lens tube)

Environmental Conditions	
Operating ambient air temperature	Commercial : 0 ℃ to +50 ℃ (32 ℉ to +122 ℉) Industrial : -40.0 ℃ to +80 ℃ (-40 ℉ to +176 ℉)
Operating ambient air humidity	10% to 90% RH non-condensing
Storage ambient air temperature	Commercial : 0 ℃ to +55 ℃ (32 ℉ to +131 ℉) Industrial : -40.0 ℃ to +85 ℃ (-40 ℉ to +185 ℉)
Storage ambient air humidity	10% to 90% RH non-condensing
Operational Shock	Tested per MIL-STD-810G Method 516.6, 3-axis Shock 75G
Operational Vibration	Tested per MIL-STD-810G Method 514.6, 3-axis Vibration Category 20
MTBF	2,100,000 hrs @ 50C (Telecordia)

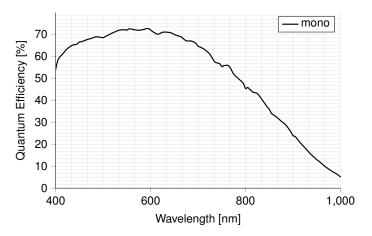
Certifications	
Electromagnetic - EMC standards	 The European Council EMC Directive 2004/108/EC The Unites States FCC rule 47 CFR 15
EMC - Emission	 EN 55022:2010 Class B FCC 47 Part 15 Class B
EMC - Immunity	 EN 55024:2010 Class B EN 61000-4-3 EN 61000-4-4 EN 61000-4-6
Flammability	PCB compliant with UL 94 V-0
RoHS	Compliant with the European Union Directive 2011/65/EU (RoHS2)
REACH	Compliant with the European Union Regulation No 1907/2006
WEEE	Must be disposed of separately from normal household waste and must be recycled according to local regulations

ORDERING INFORMATION

Iron2011EM-SC
Color options
M – Monochrome
Grade
S – Commercial R – Industrial
Lens mount
C – C-Mount

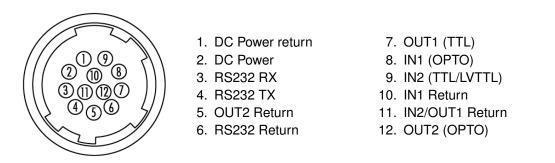
SPECTRAL RESPONSE

Monochrome



GENERAL PURPOSE INPUT OUTPUT

GPIO Pinout - 12 Pin Hirose Connector

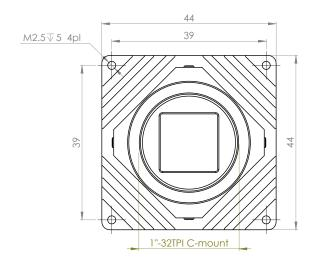


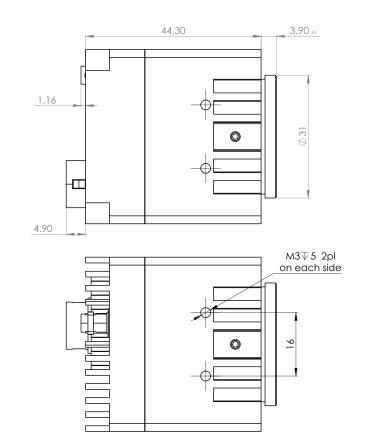
The GPIO connector used on the camera is a 12-pin male Hirose connector. It is recommended to use a cable with a matching Hirose 12 pin female connector. Hirose's manufacturer's part number is listed below:

Product Name	Product Part Number
Hirose 12P connector, male	HR10A-10R-12PB
Hirose 12P connector, female	HR10A-10P-12S

MECHANICAL DRAWINGS

C-Mount





Dimensions are in millimeters.

COMPATIBILITY

KAYA Instruments creates and maintains compatibility and interfaces for the most common and advanced vision image processing libraries and applications. Major support is available for MVTec Halcon, National Instruments' LabVIEW and MathWorks' MATLAB.

Supported vision standards:



Supported vision libraries:



Supported operating systems:



Please check our website for an up-to-date list of other supported libraries and software package.

International Distributor



Sky Blue Microsystems GmbH www.skyblue.de

KAYA Instruments

Please feel free to contact our sales team for pricing, availability, documentation or customization at our e-mails - we will be happy to provide assistance and consultation.

Sales Inquiries: info@skyblue.de Technical Support: info@skyblue.de



© 2024 KAYA Instruments, Inc. All rights reserved. KAYA Instruments, the KAYA Instruments Komodo logo, JetCam logo, Predator, Iron and combinations thereof are trademarks of KAYA Instruments, Inc. in the United States and/or other jurisdictions. Microsoft Windows is a registered trademark of Microsoft Corporation. Other names are for informational purposes only and may be trademarks of their respective owners. KAYA Instruments is not liable for harm or damage incurred by information contained in this document.